

The Fifth CAREC Think Tank Development Forum (CTTDF) "Economic Corridors: Pathways to Regional Growth"

# Cross-border Transport along CAREC Corridors

Dr Ian Greenwood

BE(Civil), PhD(Eng), FEngNZ(Civil), CPEng(NZ)



November 2021



# Key Issues & Lessons



November 2021



# Significant Challenges

- Economic growth desired to fund social programs
- Economic growth linked to traffic growth
- Traffic growth drives up transport infrastructure demands
- Developing and maintaining infrastructure
  - How to pay for the infrastructure?
    - The role of fuel taxes in a world of EVs?
  - International donors increasing focus on GHGs
- Need to reduce GHGs from transport
- Is there a path that addresses all these issues or are we on a road to nowhere?





• "The role of infrastructure in the development and growth of an economy is paramount. Not only does infrastructure have a significant impact on economic development, but infrastructure development also eventually supports economic growth, trade, and investment. Conversely, a deficiency in infrastructure creates bottlenecks to economic development, growth, trade, and investment."

Developing Infrastructure in Central Asia: Impacts and Financing Mechanisms, ADBI, 2021.





### Following International Practice Isn't Desirable

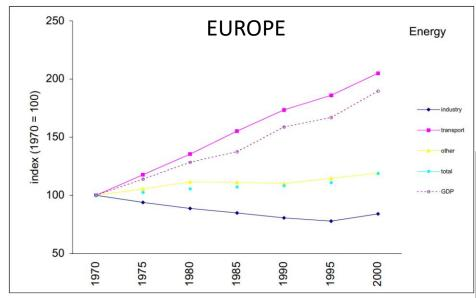
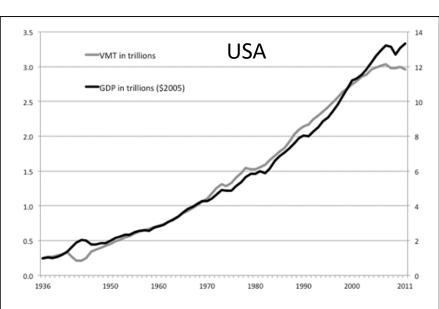


Figure 3. Trends in energy consumption and economic growth in Europe, 1970 to 2000.

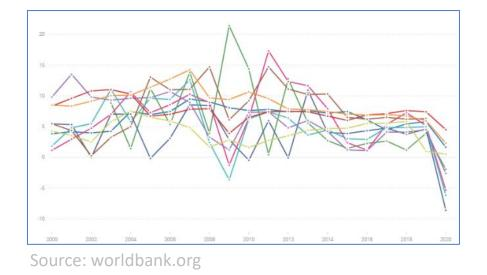
Decoupling the link between economic growth, transport growth and transport energy consumption in Europe. Dominic Stead & David Banister



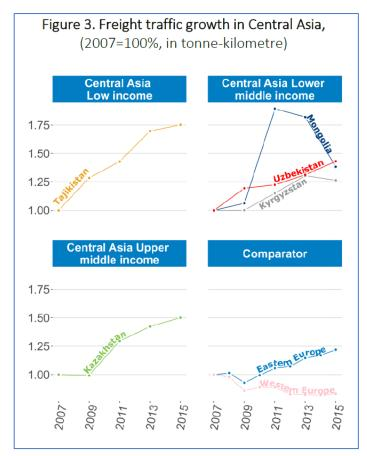
Exploring the Relationship between Travel Demand and Economic Growth Lisa Ecola & Martin Wachs, US Federal Highway Administration, 2012



### Trends Across CAREC Members



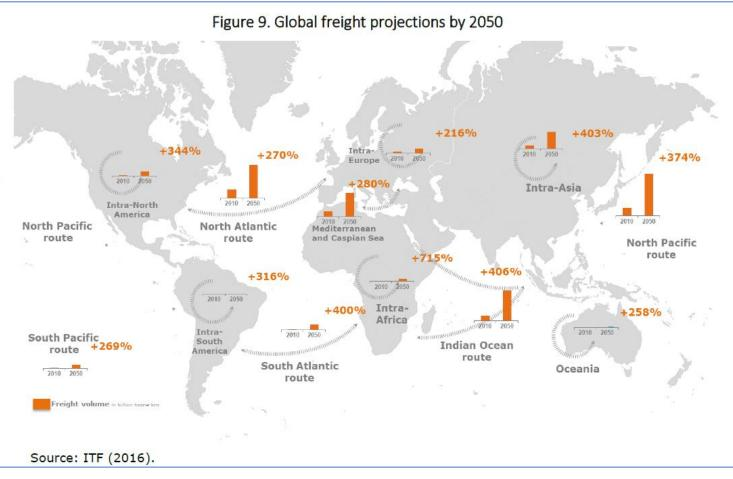
"As road links and border crossing points are improved, an increasing number of trucks are crossing the region's borders. In the first decade of this century... Today, this number is ten times higher in some locations."



ITF (2019), "Enhancing Connectivity and Freight in Central Asia", International Transport Forum Policy Papers, No. 71, OECD Publishing, Paris



### Freight is Projected to Grow by 400% by 2050



ITF (2019), "Enhancing Connectivity and Freight in Central Asia", International Transport Forum Policy Papers, No. 71, OECD Publishing, Paris



United Nations Climate Action Pathway

- Transport Vision and Summary (2021) states that:
  - "By 2050, passenger and freight transport will be completely decarbonized by shifting to a more sustainable, diverse and resilient range of modes and vehicle technologies".
  - "In addition, improvements in transport infrastructure and systems are also required, and ensuring the resilience of transport systems is also a key priority".

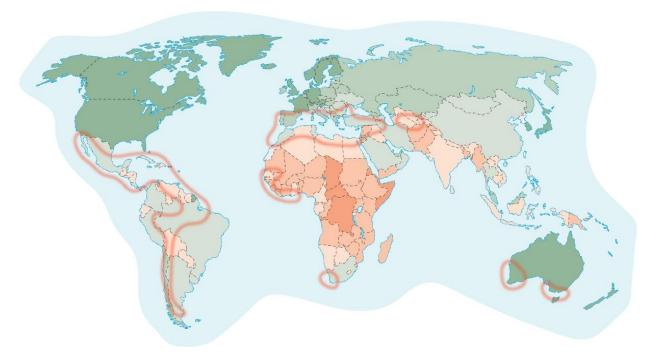
• How to transport 400% more freight, yet reduce emissions by 100%, while ensuring a resilient transport system?





# Much of CAREC Region is Vulnerable to Climate Change

#### Vulnerability to climate change



#### Resilience and vulnerability to climate change

ND-GAIN Country Index summarizing a country's current vulnerability to climate change and other global challenges in combination with its readiness to improve resilience



### Occurence of days under drought conditions by the end of the 21st century

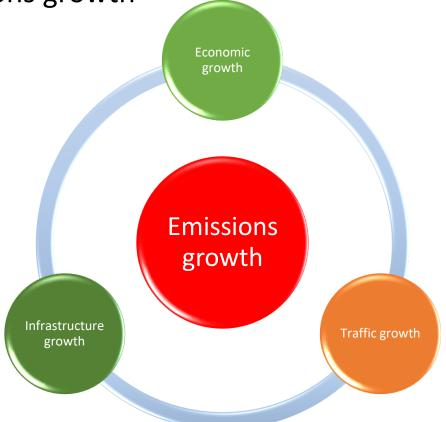
More than 40%

Climate change in Central Asia Illustrated Summary. The World Bank, 2020.

Source: University of Notre Dame, data from 2017 (simplified); Prudhomme et al. 2013 Map produced by ZOÏ Environment Network, April 2020



 We need to break the chain through decoupling economic growth from emissions growth







# Policy Recommendations



November 2021



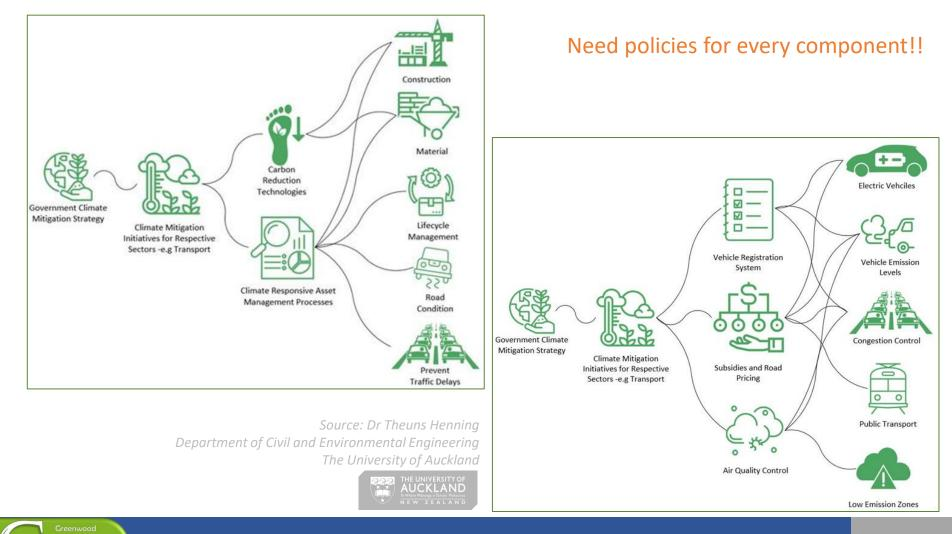
# Funding the Right Projects and Policies

- Many of the international financial institutions have committed to ensuring their own operations and investments are aligned with the Paris Agreement
- Asian Development Bank announced in July 2021 that the:
  - "ADB will achieve full alignment of its sovereign operations by 1 July 2023. Alignment of its non-sovereign operations will reach 85% by 1 July 2023 and 100% by 1 July 2025."

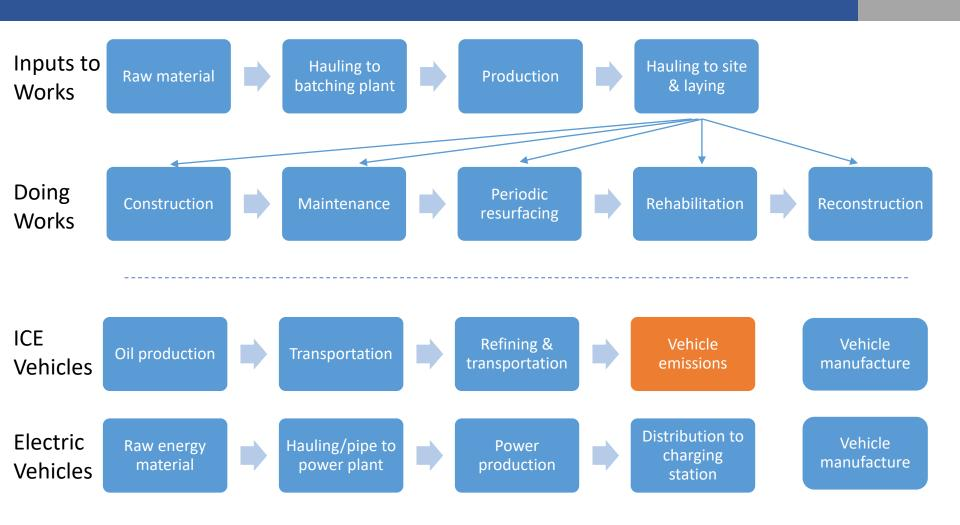




# Undertake a Full GHG Analysis of Transport

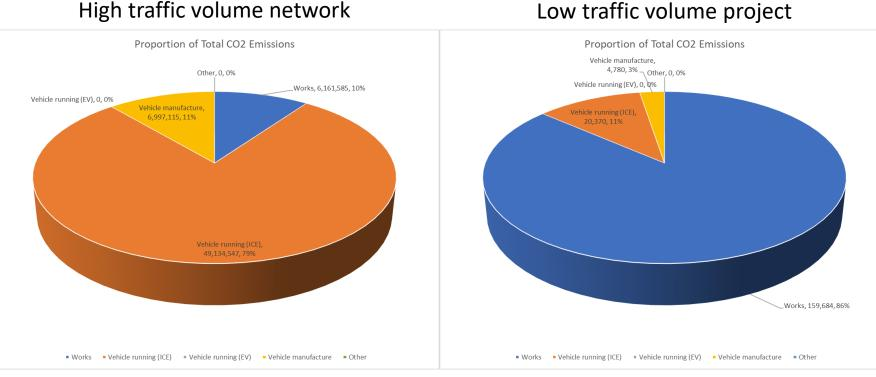








# Outcomes from CAREC Based Projects



#### Low traffic volume project

Fifth CAREC Think Tank Development Forum (CTTDF), Dr I.D. Greenwood



## Some Trends for Consideration

### From current ADB funded study

- Maintaining a road network in good condition is broadly CO<sub>2</sub> neutral compared with operating traffic on a network in poor condition
- The lower the traffic flows, the more that focussing on CO<sub>2</sub> impacts from the physical works matters
- Managing road speeds to avoid excessive speed change cycles is very important to minimising CO<sub>2</sub> emissions
- There are extensive opportunities to offset CO<sub>2</sub> impacts through the appropriate use of planting trees.
  - These will sequester CO2, as well as stabilize banks against erosion, reduce dust impacts on neighbouring properties, and reduce snow impacts on the road





Ensure Processes Capture Climate Change and Climate Resilience

- What is the future climate that you are designing for?
- How resilient do you need your transport infrastructure to be?

Road Class	Impassability Time for Flood Events: Return Period (RP)			
	5 Year RP	10 Year RP	50 Year RP	100 Year RP
National Highway	Nil	Nil	< 2 hours	<12 hours
Provincial Road	Nil	<6 hours	<24 hours	<2 days
Urban Road	Nil	<6 hours	<24 hours	<2 days
District Road	<2 hours	<12 hours	< 2 days	<5 days
Rural Road	<12 hours	<2 days	<5 days	<7 days
Farm Access	< 24 hours	<5 days	<10 days	<10 days

Greenwood Associates Infrastructure Consultants







- Transport is key to the economic strength of a country.
- International trends of increasing GHG emissions associated with increasing GDP is not sustainable or desirable.
- How to transport 400% more freight by 2050, yet reduce emissions by 100%, while ensuring a resilient transport system?
- Decoupling of economic growth from transport growth and emissions growth is essential to meet global commitments on climate change.
- GHG emissions are present throughout the transport system and a holistic view is needed to minimize impacts.
- These wider challenges can only be fully understood when analyzed within a holistic Road Asset Management framework.





# Thank you

#### Dr Ian Greenwood

BE(Civil), PhD(Eng), FEngNZ(Civil), CPEng(NZ) ian@gaic.nz



November 2021